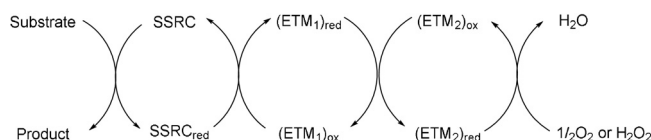


Iron(II)-Catalyzed Biomimetic Aerobic Oxidation of Alcohols

Arnar Guðmundsson, Kim Elisabeth Schlipköter, and Jan-E. Bäckvall*

Abstract: We report the first Fe^{II} -catalyzed biomimetic aerobic oxidation of alcohols. The principle of this oxidation, which involves several electron-transfer steps, is reminiscent of biological oxidation in the respiratory chain. The electron transfer from the alcohol to molecular oxygen occurs with the aid of three coupled catalytic redox systems, leading to a low-energy pathway. An iron transfer-hydrogenation complex was utilized as a substrate-selective dehydrogenation catalyst, along with an electron-rich quinone and an oxygen-activating Co(salen)-type complex as electron-transfer mediators. Various primary and secondary alcohols were oxidized in air to the corresponding aldehydes or ketones with this method in good to excellent yields.

Oxidations constitute a fundamental class of reactions in organic chemistry, and many important chemical transformations involve oxidation steps. Although a large number of oxidation reactions have been developed, there is an increasing demand for more selective, mild, efficient, and scalable oxidation methods.^[1] Of particular interest are methods inspired by biological pathways,^[2] in which oxidants such as molecular oxygen (O_2) or hydrogen peroxide (H_2O_2) are employed. These oxidants are ideal to use in industrial oxidations because they are inexpensive and environmentally friendly. However, the direct oxidation of an organic substrate by H_2O_2 or O_2 is challenging owing to the large energy barrier and low selectivity associated with such reactions. The use of a substrate-selective redox catalyst (SSRC) in combination with direct re-oxidation of the reduced form of the SSRC (i.e., SSRC_{red}) by H_2O_2 or O_2 is also often associated with a high energy barrier. Nature's elegant way of circumventing this problem is through the orchestration of a variety of enzymes and co-enzymes that can act as electron-transfer mediators (ETMs), which lower the overall barrier for electron transfer from SSRC_{red} to H_2O_2 or O_2 (Scheme 1). These ETMs are part of what is called the electron transport chain (ETC), where O_2

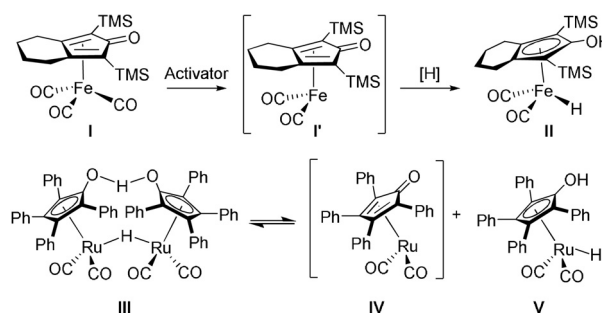


Scheme 1. Principle for oxidation with O_2 or H_2O_2 through the use of ETMs. ETM = electron transfer mediator, SSRC = substrate selective redox catalyst.

is typically used as the terminal oxidant.^[3] This bypasses the high kinetic barrier associated with direct oxidation by O_2 and leads to a lower overall energy barrier through stepwise electron transfer.

Iron catalysis has gained significant attention in the past few years and has found applications in many different transformations, including cross-coupling reactions and transfer-hydrogenation reactions.^[4–6] (Cyclopentadienone)iron tricarbonyl complexes, first synthesized by Reppe and Vetter in 1953,^[7] constitute a prominent class of catalysts for hydrogen-transfer reactions, and the first catalytic reaction with these types of complexes was reported by the group of Casey in 2007.^[8] One of these complexes is **I**, which can be activated in situ to generate dicarbonyl intermediate **I'**, which can in turn be reduced to iron hydride **II** (Scheme 2). The activation of **I** can be done in different ways, one of which being oxidative decarbonylation by trimethylamine *N*-oxide (TMANO).^[9] Iron hydride **II** was first isolated by the group of Knölker.^[10–12] Complex **I** and related iron tricarbonyl complexes have found extensive use in transfer-hydrogenation reactions,^[8,13] and our group has applied **I** in both the dynamic kinetic resolution of *sec*-alcohols^[14] and the cycloisomerization of α -functionalized allenes.^[15]

The cyclopentadienone(iron) and cyclopentadienyl(iron) catalysts (**I**, **I'**, and **II**) are related to the Shvo catalyst **III** and its monomers **IV** and **V** (Scheme 2). In fact, **I'** and **II** are isoelectronic to **IV** and **V**, respectively. Intermediates **I'** and **IV** are proposed to be the active dehydrogenation catalysts in



Scheme 2. Activation of iron tricarbonyl complex (**I**) and Shvo's catalyst (**III**).

[*] A. Guðmundsson, K. E. Schlipköter, Prof. Dr. J.-E. Bäckvall
Department of Organic Chemistry, Arrhenius Laboratory
Stockholm University, 10691 Stockholm (Sweden)
E-mail: jeb@organ.su.se
K. E. Schlipköter
Current address: Institute of Technical Biocatalysis
Hamburg University of Technology TUHH
21071 Hamburg (Germany)

Supporting information and the ORCID identification number(s) for the author(s) of this article can be found under:
<https://doi.org/10.1002/anie.202000054>.

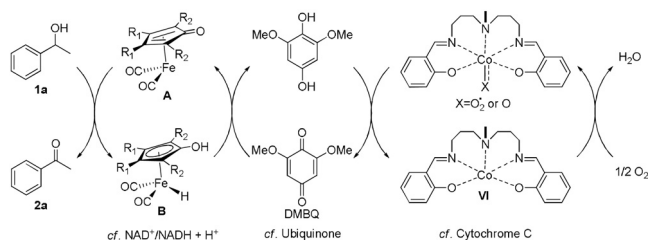
© 2020 The Authors. Published by Wiley-VCH Verlag GmbH & Co. KGaA. This is an open access article under the terms of the Creative Commons Attribution Non-Commercial License, which permits use, distribution and reproduction in any medium, provided the original work is properly cited, and is not used for commercial purposes.

the racemization of alcohols.^[14,16] We therefore envisioned that cyclopentadienone(iron) complex **A** could be used as an efficient dehydrogenation catalyst for alcohols and that the cyclopentadienyl(iron) hydride **B** could be recycled to **A** through oxidation by a benzoquinone (Scheme 3). Reoxidation of the hydroquinone could be achieved by using a combined system consisting of O₂ and an oxygen-activating metal macrocycle (e.g., **VI**) to give biomimetic aerobic oxidation of the alcohol. The biomimetic approach depicted in Scheme 3 was previously successfully applied by our group using the Shvo catalyst **III**.^[17] Related bio-

Table 1: Optimization of reaction conditions using DMBQ as oxidant.

| Entry ^[a] | Solvent | Additive | Atmosphere | GC yield 10 min [%] ^[b] | GC yield 30 min [%] ^[b] | GC yield 60 min [%] ^[b] |
|----------------------|----------|--------------------------|----------------|---------------------------------------|---------------------------------------|---------------------------------------|
| 1 | Toluene | — | Ar | 15 | 21 | 26 |
| 2 | Toluene | — | O ₂ | 7 | 7 | 8 |
| 3 | Toluene | VI ^[c] | Air | 9 | 12 | 14 |
| 4 | CPME | VI ^[c] | Air | 11 | 11 | 11 |
| 5 ^[d] | THF | VI ^[c] | Air | 8 | 8 | 8 |
| 6 ^[d] | 2-Me THF | VI ^[c] | Air | 8 | 9 | 10 |
| 7 | Anisole | VI ^[c] | Air | 40 | 44 | 47 |
| 8 ^[e] | Anisole | VI ^[c] | Air | 3 | 3 | 3 |

[a] General reaction conditions: The reaction was conducted at 100 °C with 0.5 mmol of **1b**, 0.6 mmol of DMBQ, 0.24 mmol of **VI**, 0.05 mmol of **I**, 0.05 mmol of TMANO, and 3 mL of solvent. [b] Yields were determined by GC analysis. [c] 40 mol % of **VI**. [d] Run at 70 °C. [e] Blank reaction without **I**.



Scheme 3. The biomimetic oxidation approach using an iron catalyst as SSRC.

mimetic oxidations through similar electron-transfer chains have also been reported by our group using palladium^[18] or osmium^[19] as substrate-selective redox catalysts.^[20]

Other groups have reported the use of Fe^{III} porphyrin complexes in biomimetic oxidation of alcohols.^[21] However, to the best of our knowledge, there are no examples on the use of Fe^{II} complexes in biomimetic aerobic oxidation of alcohols.

Our initial attempts began by investigating various 1,4-benzoquinones as stoichiometric oxidants in the iron-catalyzed oxidation of 1-phenylethanol (**1a**) using **I** as catalyst. Of the quinones tested, 2,6-dimethoxy-1,4-benzoquinone (DMBQ) was found to be the best, giving acetophenone (**2a**) in a yield of 9% after 60 min (see Table S1 in the Supporting Information).

We next studied the oxidation using DMBQ as the stoichiometric oxidant. Since the oxidation of the alcohol can be done at a lower oxidation potential if the alcohol is more electron-rich, the substrate was changed to 1-(*p*-methoxyphenyl)ethanol (**1b**). The catalyst loading of **I** was also increased to 10 mol %. Under these reaction conditions, a yield of 26% of **2b** was obtained after 60 min (Table 1, entry 1). With the ultimate goal of developing an aerobic oxidation reaction, it was of interest to determine the sensitivity of the system towards O₂. We therefore studied the oxidation with DMBQ (1.2 equiv) under air as well as under pure O₂, with and without cobalt complex **VI** (for the structure of **VI**, see

Scheme 3). In both cases (O₂ or air), the expected oxidative deactivation of the catalyst was observed (entries 2,3). Next, several solvents were screened (entries 4–7) in the presence of air, with anisole giving the best result (entry 7). To demonstrate the necessity of iron catalyst **I** for the reaction, a blank reaction without **I** was performed, which as expected gave negligible yield of ketone product **2b** (entry 8).

We next studied the use of cyclopentadienone(iron) catalyst **VII**, which was previously reported by the group of Funk to be more active than **I** in both the oxidation of alcohols and in the reduction of ketones and aldehydes (Figure 1).^[13a] Changing the catalyst from **I** to **VII** led to a significant improvement of the oxidation of **1b** by DMBQ (1.2 equiv) under air, most likely due to the increased stability of complex **VII** in the presence of air (Table 2, entry 1).

At this point, we set out to make the reaction catalytic with respect to **VI**, **VII**, and DMBQ. When the amounts of DMBQ and cobalt complex **VI** were reduced to the amounts used in our previous work on ruthenium-catalyzed oxidation of alcohols,^[17a] the conversion dropped significantly (Table 2, entry 2). Doubling the amounts of either **VII** or DMBQ led to an increase in yield to 74–76% (entries 3–4). However, when both **VII** and DMBQ were increased, only a marginal further increase was observed (entry 5). Varying the amount of **VI** was found not to affect the reaction rate significantly (cf. entries 3 and 6). Reducing the temperature to 80 °C significantly lowered the yield of ketone **2b** (entry 7), and reducing the O₂ amount to 2% did not significantly affect the yield (entry 8). To examine the effect of water on the reaction, 2 equiv of water were added to the reaction mixture, which led to a decrease in yield from 75 to 64%. (cf. entries 6 and 9). The addition of 4 Å molecular sieves to the reaction mixture did not lead to any observed improvement and in fact proved slightly detrimental (entry 10). Increasing the concentration two-fold (from 0.17 M

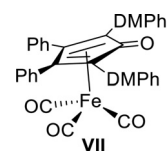
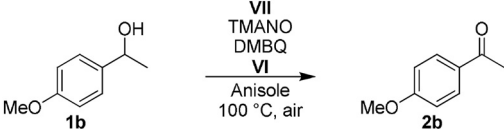


Figure 1. Iron tricarbonyl complex **VII** (DMPPh = 3,5-dimethylphenyl).

Table 2: Optimization of the amounts of **VI**, **VII**, and DMBQ.


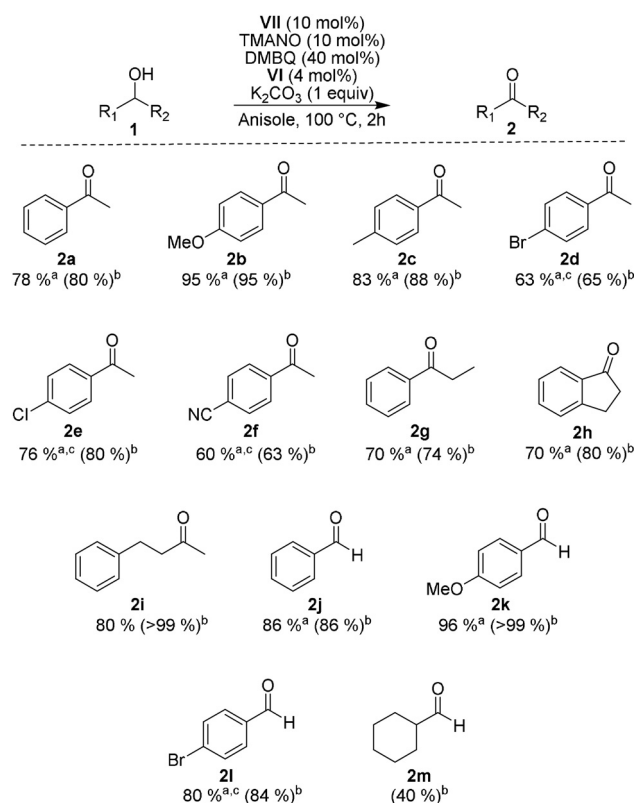
| Entry ^[a] | VII [mol %] | VI [mol %] | DMBQ [mol %] | GC yield 10 min [%] ^[b] | GC yield 60 min [%] ^[b] |
|----------------------|----------------|---------------|-----------------|---------------------------------------|---------------------------------------|
| 1 | 10 | 40 | 120 | 81 | 81 |
| 2 | 10 | 2 | 20 | 50 | 54 |
| 3 | 10 | 2 | 40 | 67 | 74 |
| 4 | 20 | 2 | 20 | 65 | 76 |
| 5 | 20 | 4 | 40 | 70 | 80 |
| 6 | 10 | 4 | 40 | 68 | 75 |
| 7 ^[c] | 10 | 4 | 40 | 18 | 41 |
| 8 ^[d] | 10 | 4 | 40 | 59 | 69 |
| 9 ^[e] | 10 | 4 | 40 | 58 | 64 |
| 10 ^[f] | 10 | 4 | 40 | 67 | 71 |
| 11 ^[g] | 10 | 4 | 40 | 81 | > 95 |
| 12 ^[g,h] | 10 | 4 | 40 | 80 | > 95 |

[a] General reaction conditions: The reaction was conducted under air at 100 °C with 0.5 mmol of **1b**, and 3 mL of anisole. [b] Yields were determined by GC analysis. [c] 80 °C. [d] 2 % O₂ atmosphere. [e] Addition of 2 equiv of water. [f] Addition of 4 Å molecular sieves. [g] Higher concentration (0.33 M of **1b**, 1.5 mL of anisole). [h] Addition of 1 equiv of K₂CO₃.

to 0.33 M) led to essentially full conversion after 1 h (entry 11). The addition of 1 equiv of K₂CO₃ was found not to affect the yield, but led to a more robust and easily reproducible procedure (entry 12).

With the optimized reaction conditions in hand, we turned our attention to the substrate scope, starting with substitutions on the aromatic ring. Benzylic *sec*-alcohols with neutral or electron-donating groups on the aromatic ring performed very well and gave the corresponding ketones in high yields (Scheme 4, **2a–2c**). Electron-withdrawing groups, however, gave slightly lower yields in the range of 60–80 % and required a higher catalyst loading (**2d–2f**). These results can be explained by the fact that electron-deficient benzylic alcohols are not as easily oxidized as their electron-rich counterparts. With the lower reaction rate of the electron-deficient alcohols, competing deactivation of the catalyst by O₂ becomes more severe and, as a result, a lower yield is obtained. Interestingly, the nitrile-substituted ketone **2f** could be isolated in a yield of 60 % even though the nitrile group typically acts as a strong coordinating ligand to iron. The use of 1-phenylpropanol (**1g**) afforded ketone **2g** in 70 % yield of isolated product. Alkyl-substituted alcohols could also be oxidized and **2i** was isolated in 80 % yield.

Primary alcohols also worked well and could be oxidized to their corresponding aldehydes **2j–2m**. With benzylic primary alcohols, good to excellent yields of aldehydes **2j–2l** were obtained. However, cyclohexylmethanol gave a moderate yield of aldehyde **2m**. The ability of iron catalyst **VII** to promote the oxidation of primary alcohols is in contrast to our previous work on the corresponding biomimetic aerobic ruthenium-catalyzed oxidation of alcohols using the Shvo catalyst. In our previous work, aldehydes could not be



Scheme 4. Substrate scope. General reaction conditions: The reaction was conducted under air at 100 °C with 0.5 mmol of **1**, 0.05 mmol of **VII**, 0.05 mmol of TMANO, 0.2 mmol DMBQ, 0.02 mmol of **VI**, 0.5 mmol of K₂CO₃, and 1.5 mL of anisole. [a] Yield of isolated product. [b] NMR yield determined by using 1,3,5-trimethoxybenzene as internal standard. [c] 0.1 mmol (20 mol %) of **VII** used.

obtained from primary alcohols due to disproportionation of the aldehydes caused by the Shvo catalyst.^[17a]

In conclusion, we have developed the first example of an iron(II)-catalyzed biomimetic aerobic oxidation of alcohols, where electron-transfer mediators are used to lower the energy barrier for the electron transfer from substrate to molecular oxygen. The electron-transfer system used is reminiscent of the respiratory chain. Through the use of this biologically inspired method, various aldehydes and ketones could be efficiently prepared from their corresponding primary or secondary alcohols in good to excellent yields.

Acknowledgements

Financial support from the Swedish Research Council (2016-03897), the Olle Engkvist Foundation, and the Knut and Alice Wallenberg Foundation (KAW 2016.0072) is gratefully acknowledged.

Conflict of interest

The authors declare no conflict of interest.

Keywords: aerobic oxidation · biomimetic reactions · electron transfer · homogeneous catalysis · iron

How to cite: *Angew. Chem. Int. Ed.* **2020**, 59, 5403–5406
Angew. Chem. **2020**, 132, 5441–5444

- [1] *Modern Oxidation Methods*, 2nd ed. (Ed.: J.-E. Bäckvall), Wiley-VCH, Weinham, **2010**.
- [2] a) J. Piera, J.-E. Bäckvall, *Angew. Chem. Int. Ed.* **2008**, 47, 3506–3523; *Angew. Chem.* **2008**, 120, 3558–3576; b) S.-I. Murahashi, D. Zhang, *Chem. Soc. Rev.* **2008**, 37, 1490–1501; c) B. Chen, L. Wang, S. Gao, *ACS Catal.* **2015**, 5, 5851–5876.
- [3] D. R. Martin, D. V. Mayushov, *Sci. Rep.* **2017**, 7, 5495.
- [4] Cross-coupling reactions: a) M. Nakamura, K. Matsuo, S. Ito, E. Nakamura, *J. Am. Chem. Soc.* **2004**, 126, 3686–3687; b) G. Cahiez, A. Moyeux, J. Buendia, C. Duplais, *J. Am. Chem. Soc.* **2007**, 129, 13788–13789; c) A. Fürstner, D. De Souza, L. Parra-Rapado, J. T. Jensen, *Angew. Chem. Int. Ed.* **2003**, 42, 5358–5360; *Angew. Chem.* **2003**, 115, 5516–5518; d) S. N. Kessler, J.-E. Bäckvall, *Angew. Chem. Int. Ed.* **2016**, 55, 3734–3738; *Angew. Chem.* **2016**, 128, 3798–3802; e) S. N. Kessler, F. Hundemer, J.-E. Bäckvall, *ACS Catal.* **2016**, 6, 7448–7451; f) A. Piontek, E. Bisz, M. Szostak, *Angew. Chem. Int. Ed.* **2018**, 57, 11116–11128; *Angew. Chem.* **2018**, 130, 11284–11297; g) T. Parchomyk, K. Koszinowski, *Synthesis* **2017**, 49, 3269–3280.
- [5] Transfer-hydrogenation reactions: a) N. S. Shaikh, S. Enthaler, K. Junge, M. Beller, *Angew. Chem. Int. Ed.* **2008**, 47, 2497–2501; *Angew. Chem.* **2008**, 120, 2531–2535; b) B. K. Langlotz, H. Wadepohl, L. H. Gade, *Angew. Chem. Int. Ed.* **2008**, 47, 4670–4674; *Angew. Chem.* **2008**, 120, 4748–4752; c) C. Sui-Seng, F. Freutel, A. J. Lough, R. H. Morris, *Angew. Chem. Int. Ed.* **2008**, 47, 940–943; *Angew. Chem.* **2008**, 120, 954–957; d) W. Zuo, A. J. Lough, Y. F. Li, R. H. Morris, *Science* **2013**, 342, 1080–1083; e) R. A. Farrar-Tobar, B. Wozniak, A. Savini, S. Hinze, S. Tin, J. G. de Vries, *Angew. Chem. Int. Ed.* **2019**, 58, 1129–1133; *Angew. Chem.* **2019**, 131, 1141–1145; f) M. Espinal-Viguri, S. E. Neale, N. T. Coles, S. A. Macgregor, R. L. Webster, *J. Am. Chem. Soc.* **2019**, 141, 572–582.
- [6] Books and reviews: “Iron Catalysis: Historic Overview and Current Trends”: a) E. B. Bauer in *Topics in Organometallic Chemistry: Iron Catalysis II* (Ed.: E. B. Bauer), Springer International, Cham, **2015**, pp. 1–18; b) I. Bauer, H.-J. Knölker, *Chem. Rev.* **2015**, 115, 3170–3387; c) C. Bolm, J. Legros, J. Le Paih, L. Zani, *Chem. Rev.* **2004**, 104, 6217–6254; d) B. D. Sherry, A. Fürstner, *Acc. Chem. Res.* **2008**, 41, 1500–1511; e) D. Wei, C. Darcel, *Chem. Rev.* **2019**, 119, 2550–2610.
- [7] W. Reppe, H. Vetter, *Justus Liebigs Ann. Chem.* **1953**, 582, 133–161.
- [8] a) C. P. Casey, H. Guan, *J. Am. Chem. Soc.* **2007**, 129, 5816–5817; b) C. P. Casey, H. Guan, *J. Am. Chem. Soc.* **2009**, 131, 2499–2507.
- [9] H.-J. Knölker, *Chem. Rev.* **2000**, 100, 2941–2961.
- [10] a) H.-J. Knölker, J. Heber, C. H. Mahler, *Synlett* **1992**, 1002–1004; b) H.-J. Knölker, J. Heber, *Synlett* **1993**, 924–926.
- [11] H.-J. Knölker, H. Goesmann, R. Klauss, *Angew. Chem. Int. Ed.* **1999**, 38, 2064–2066; *Angew. Chem.* **1999**, 111, 2196–2199.
- [12] Reviews on Knölker-type iron catalysts and non-innocent ligands: a) A. Quintard, J. Rodriguez, *Angew. Chem. Int. Ed.* **2014**, 53, 4044–4055; *Angew. Chem.* **2014**, 126, 4124–4136; b) R. Khushnutdinova, D. Milstein, *Angew. Chem. Int. Ed.* **2015**, 54, 12236–12273; *Angew. Chem.* **2015**, 127, 12406–12445.
- [13] a) T. W. Funk, A. R. Mahoney, R. A. Sponenburg, P. Z. Kathryn, D. K. Kim, E. E. Harrison, *Organometallics* **2018**, 37, 1133–1140; b) M. Roudier, T. Constantieux, A. Quintard, *Chimia* **2016**, 70, 97–101; c) T. J. Brown, M. Cumbe, L. J. Diorazio, G. J. Clarkson, M. Wills, *J. Org. Chem.* **2017**, 82, 10489–10503; d) T. Yan, B. L. Feringa, K. Barta, *Nat. Commun.* **2014**, 5, 5602; e) S. V. Facchini, M. Cettolin, X. Bai, G. Casamassima, L. Pignataro, C. Gennari, U. Piarulli, *Adv. Synth. Catal.* **2018**, 360, 1054–1059; f) K. Polidano, B. D. W. Allen, J. M. J. Williams, L. C. Morill, *ACS Catal.* **2018**, 8, 6440–6445.
- [14] a) K. Gustafson, A. Guðmundsson, K. Lewis, J.-E. Bäckvall, *Chem. Eur. J.* **2017**, 23, 1048–1051; For related work on the DKR of sec-alcohols see: b) O. El-Sepelgy, N. Alandini, M. Rueping, *Angew. Chem. Int. Ed.* **2016**, 55, 13602–13605; *Angew. Chem.* **2016**, 128, 13800–13803; c) Q. Yang, N. Zhang, M. Liu, S. Zhou, *Tetrahedron Lett.* **2017**, 58, 2487–2489.
- [15] a) see Ref. [14a]; b) A. Guðmundsson, K. P. J. Gustafson, B. K. Mai, B. Yang, F. Himo, J.-E. Bäckvall, *ACS Catal.* **2018**, 8, 12–16; c) A. Guðmundsson, K. P. J. Gustafson, B. K. Mai, V. Hobiger, F. Himo, J.-E. Bäckvall, *ACS Catal.* **2019**, 9, 1733–1737.
- [16] a) M. C. Warner, C. P. Casey, J.-E. Bäckvall, *Top. Organomet. Chem.* **2011**, 37, 85–125; b) M. C. Warner, J.-E. Bäckvall, *Acc. Chem. Res.* **2013**, 46, 2545–2555.
- [17] a) G. Csjermyik, A. H. Éll, L. Fadini, B. Pugin, J.-E. Bäckvall, *J. Org. Chem.* **2002**, 67, 1657–1662; b) J. S. M. Samec, A. H. Éll, J.-E. Bäckvall, *Chem. Eur. J.* **2005**, 11, 2327–2334; c) B. P. Babu, Y. Endo, J.-E. Bäckvall, *Chem. Eur. J.* **2012**, 18, 11524–11527.
- [18] a) J.-E. Bäckvall, A. K. Awasthi, Z. D. Renko, *J. Am. Chem. Soc.* **1987**, 109, 4750–4752; b) J.-E. Bäckvall, R. B. Hopkins, H. Grennberg, M. Mader, A. K. Awasthi, *J. Am. Chem. Soc.* **1990**, 112, 5160–5166; c) N. Gigant, J.-E. Bäckvall, *Chem. Eur. J.* **2013**, 19, 10799–10803; d) B. P. Babu, X. Meng, J.-E. Bäckvall, *Chem. Eur. J.* **2013**, 19, 4140–4145; e) C. M. R. Volla, J.-E. Bäckvall, *Angew. Chem. Int. Ed.* **2013**, 52, 14209–14213; *Angew. Chem.* **2013**, 125, 14459–14463; f) J. Liu, A. Ricke, B. Yang, J.-E. Bäckvall, *Angew. Chem. Int. Ed.* **2018**, 57, 16842–16846; *Angew. Chem.* **2018**, 130, 17084–17088.
- [19] a) S. Y. Jonsson, K. Färnegårdh, J.-E. Bäckvall, *J. Am. Chem. Soc.* **2001**, 123, 1365–1371; b) A. Closson, M. Johansson, J.-E. Bäckvall, *Chem. Commun.* **2004**, 1494–1495.
- [20] Recent work by others on related biomimetic electron transfer systems: Pd-catalysis: a) B. Morandi, Z. K. Wickens, R. H. Grubbs, *Angew. Chem. Int. Ed.* **2013**, 52, 2944–2948; *Angew. Chem.* **2013**, 125, 3016–3020; b) C. C. Pattillo, I. I. Strambeanu, P. Calleja, N. A. Vermeulen, T. Mizuno, M. C. White, *J. Am. Chem. Soc.* **2016**, 138, 1265–1272; Organocatalysis: c) L. Ta, A. Axelsson, H. Sundén, *Green Chem.* **2016**, 18, 686–690.
- [21] a) S. M. S. Chauhan, A. S. Kandadai, N. Jain, A. Kumar, *Chem. Pharm. Bull.* **2003**, 51, 1345–1347; b) J. H. Han, S.-K. Yoo, J. S. Seo, S. J. Hong, S. K. Kim, C. Kim, *Dalton Trans.* **2005**, 402–406.

Manuscript received: January 2, 2020

Accepted manuscript online: January 30, 2020

Version of record online: February 19, 2020